#### **GOOD NEWS CLUB AGENDA**

#### LIFE OF CHRIST #13 - "Jesus Loves and Uses Children"

#### WEEK OF:

MAIN TRUTH: God can use you to help others.

#### TO DO AS THE CHILDREN ARRIVE:

- 1. Greet the children; make them feel welcome.
- 2. Take attendance.
- 3. Have children put money in missions bank.

#### PRE-SESSION ACTIVITY:

- 1. OLDER CHILD: "The A-maze-ing Thing About Helping."
- 2. YOUNGER CHILD: Life of Christ #13 Activity Sheet

#### SONG: (2 minutes)

#### <u>PRAYER:</u> (3 minutes)

- 1. Prayer song:
- 2. Ask the children to share any "Thank You Prayers" or "Please Prayers" they have.
- 3. Lead the children in "Thank You Prayers" and "Please Prayers."

#### MEMORY VERSE: (6 minutes)

# <u>Mark 10:14</u> – "... <u>Suffer the little children to come unto Me, and forbid them not</u>; for of such is the Kingdom of God."

(The underlined portion of the verse indicates what the younger children should memorize.)

"Simon Says" – Teacher, being Simon, gives directions such as, "Simon says put your hands on your hips and repeat the verse." Children follow Simon's directions by repeating the verse while doing the action. They follow only those directions preceded by "Simon says."

#### <u>HYMN FOR LIFE OF CHRIST #13 - #18:</u> (2 minutes)

#### BIBLE LESSON: (20 minutes)

#### LIFE OF CHRIST #13 – "Jesus Loves and Uses Children"

(See "Involvement Helps for Younger Children" for ways to involve the children in the Bible lesson.)

#### COUNSEL TIME:

(If you have a helper, hostess, or Teacher Junior Grade, let them do the review time while you counsel those who responded to the invitation. Otherwise, at the end of club, be sure to remind the children who responded to the invitation to stay after club for a few minutes.)

#### <u>LEARNING ABOUT THE BIBLE & THE NEW TESTAMENT BOOKS:</u> (6 minutes) Teach information for Week #10. (See attached page.)

#### **<u>QUIET TIME NOTEBOOK:</u>** (1 minute)

From the returned TTtR/Q.T.N.s, mention one or two of the children's responses to the Main Truth challenge. Hand out Take Time to Review/Quiet Time Notebook, Life of Christ #13. Ask the children to complete the booklet before the next club. Remind them that they need to show you their TTtR/Q.T. Notebook next week.

#### MISSIONARY TIME: (14 minutes)

- 1. Sing "God's Way" while a child comes to look in the "Go and Tell" Box.
- 2. Share missionary information for Week #13 using the "Go and Tell" Box. (See attached pages.)
- 3. Pray for the missionary.
- 4. Show goal chart and mention the amount given so far.
- 5. Missions song:
- 6. Story: *Whiter Than Snow*. Review briefly. Then teach the part of the story for Week #3.

#### <u>**REVIEW ACTIVITY:</u>** (6 minutes)</u>

Use the activity below or the Bible Learning Game from the "Involvement Helps for Younger Children."

**"Where Is My Igloo"** – Using the attached pattern, back for the flannelboard, and cut out each igloo and eskimo. Write the following names on back sides of the <u>igloos</u>: Keisha, Naskapi, Koyakuk, Goliah, Jokati, Nootka, Makah, Noyapunk. Place the igloos on the board in random order. The object of the game is to find Keisha's igloo. The first child to correctly answer a question may choose one igloo from the board. You will then look on the back side to see if Keisha's name is written there. If not, you will ask another question to see if someone else can help Keisha find her Igloo. NOTE: If a child finds Keisha's igloo right away, mix up the igloos on the board and start over. – By Rita L. Lobdell, *GIVE & TAKE*, January/February 1996.

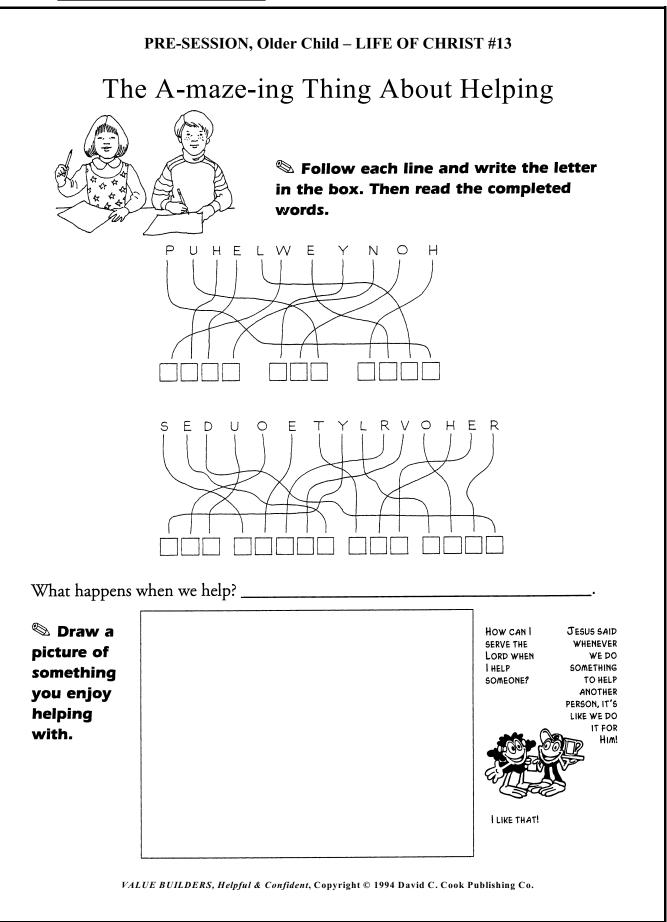
Review Questions for LIFE OF CHRIST #13


- 1. What question did the mother of James and John ask Jesus one day? (If her sons could sit next to Jesus in His kingdom)
- 2. What mistake did the disciples of Jesus make? (They tried to keep children away from Jesus)
- 3. Why did the disciples want the children to stay away? (Children were not very important to the disciples)
- 4. **How did Jesus feel when they did this?** (He was angry)
- 5. What did Jesus tell the disciples about the children? ("Let them come unto Me." Memory verse Mark 10:14)
- 6. Why is it important for children to come to Jesus today? (They have sinned and need His forgiveness)
- 7. What did a little boy give to Jesus to help Him in a miracle? (His lunch five loaves and two fish)
- 8. What miracle did Jesus do? (Fed over 5,000 people with the boy's lunch)
- 9. How much food was leftover after everyone was fed? (12 basketfuls)
- 10. Who does Jesus want to know about Him? (Everyone! Men and women and boys and girls.)

\*COUNSEL TIME: (\*Only if you did not counsel with the children earlier.)

#### SEND HOME WITH THE CHILDREN:

- 1. Memory verse token.
- 2. Pre-session papers for older and younger child
- 3. Take Time to Review/Quiet Time Notebook, Life of Christ #13





#### ".... Suffer the little children to come unto Me, and forbid them not ....." Mark 10:14

Copyright © 2000 Communication Resources, Inc.

#### Life of Christ #13

#### JESUS LOVES AND USES CHILDREN

#### <u>Mark 10:14</u>

#### <u>"Suffer the little children to come unto Me, and forbid them not;</u> for of such is the kingdom of God."

#### Introduction:

(Clap your hands.) When your club leader claps their hands or your coach or teacher blows a whistle, you know he wants you to pay close attention. In our Bible story today, the Lord Jesus doesn't blow a whistle or clap His hands, but His disciples knew by the tone of His voice, He wanted them to pay attention. Listen to His words.

#### Presentation:

Read the verse together from the visual. Then read the verse from the Bible.

#### **Explanation:**

*Mark 10:14*– This is the address of the verse. It's where it's found in the Bible.

"Suffer the little children" - The word suffer in our verse means "let" or "allow."

"to come unto Me" – Jesus wanted the disciples to allow the children to come to Him.

*"and forbid them not;"* – The word forbid in our verse means "refuse to allow." Jesus is telling them not to stop the children from coming.

*"for of such is the kingdom of God."* – Children who come to Jesus for salvation are a part of God's family.

#### **Repetition:**

Simon Says

Teacher, being Simon, gives directions such as, "Simon says put your hands on your hips and repeat the verse." Children follow Simon's directions by repeating the verse while doing the action. They follow only those directions preceded by "Simon says."

## **HELPS FOR YOUNGER CHILDREN**

### Life of Christ #13

#### Memory Verse

For younger children, teach only the underlined portion of the verse.

<u>Mark 10:14 – "Suffer the little children to come unto Me, and forbid them not</u>; for of such is the kingdom of God."

#### **Bible Lesson Involvement Helps**

#### Flashcard 1-1:

Have children show you what the face of the disciples might have looked like. (angry)

Have children turn to someone sitting near them and ask, "Who is most important to God?" (repeat this a few times)

Have children show what their face would look like if they were happily skipping and playing, and Jesus was there. Ask, *"Do you think they would have a happy face or a sad face?"* 

#### Flashcard 1-2:

Have children turn to someone sitting near them, make a face that shows they are upset, and with a tone of disappointment say, *"Jesus does not have time to be <u>bothered</u> with children."* 

#### Flashcard 1-3:

Ask the children, "If you had been one of those children in the crowd that day, is there something you would have asked Jesus or something you would have wanted to tell Him or show Him?" Allow a few responses.

#### Flashcard 1-4:

Have the children count together, first the number of loaves (1-2-3-4-5), and then the number of fish (1-2).

#### Flashcard 1-6:

Give each child a couple of gummy fish and small crackers, asking them what they think it would have been like to be part of that miracle. (Keep in mind that there could be children with food allergy issues.)

Have children count to 12 (for the baskets of food leftover).

#### Bible Learning Game (Being a Helper)

By Linda D. Ruth

Have children stand in a circle. Choose someone to stand in the center. Everyone walks around a circle singing to the tune of "Did You Ever See a Lassie?":

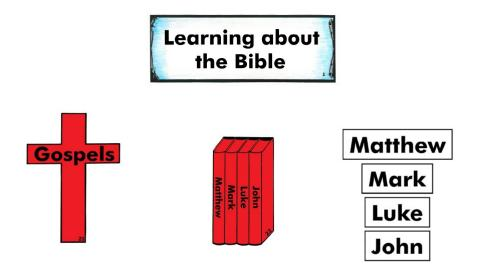
"God can use me to help others, help others, help others.

God can use me to help others, help others today."

Children forming circle then say together to child in center, "What can we do to help you?" Answer could be something like "Pick up your dirty clothes and put them in the hamper" or "Set the silverware on the table" or "Carry the groceries into the house" or "Give water to the dog," etc. Everyone does the helping activity. Child in center then chooses another person to have the next turn. Play again as time allows or until everyone has a turn.

# LEARNING ABOUT THE BIBLE & THE NEW TESTAMENT BOOKS

**WEEK #11** 



(Place figure #1.) In the past few weeks, we have been learning many important things about the Bible. This week, we are going to start learning the names of the books in the New Testament. We will begin with the Gospels. (Place figure #21.) The Gospels are the first four books of the New Testament. The name of each Gospel is also the name of the man who wrote it: Matthew, Mark, Luke, and John. (Place figure #22.) The word gospel means "good news." The Gospels tell us the good news about Jesus' life here on earth. Through the Gospels, we learn of His special birth, His miracles, His teaching, His disciples, and His death. The writers of the Gospels saved the best part until the end of the books–Jesus was raised from the dead. How wonderful to know that Jesus is alive! Let's practice saying the names of the Gospels. (Place Matthew, Mark, Luke, and John wordstrips.) The four points of the cross will help us remember that there are four Gospels. (As you touch each point of the cross, say the names of the Gospels. Practice several times.)


# INFORMATION ABOUT THE SNAVELYS GO & TELL BOX – WEEK #13

#### NAMES and ADDRESS:

Mr. & Mrs. Mike Snavely P.O. Box 264 Cornwall, PA 17016 Email: <u>missionimperative.org</u> **BIRTHDAYS:** Mike - February 6 Carrie - July 26

Suggested item to put in the "Go and Tell" Box – a picture of a Ranger Mike DVD.

What do you think a picture of a DVD Cover has to do with *going and telling? (Let the children share their ideas.)* 



#### **INFORMATION:**

Have you ever thought about what it would be like as an American to grow up in a foreign country? Our missionaries, Mr. Mike and Mrs. Carrie Snavely, had that privilege. *(Show their picture.)* Let's call them **Mr. Mike and Mrs. Carrie**. Mr. Mike grew up in South Africa, where his parents were missionaries. He was an *MK*. (*MK* is a Missionary Kid.) His father was a missionary jungle pilot for a remote hospital station there.

After Mr. Mike and Mrs. Carrie were married, they went to South Africa where they served as teachers at Durban Bible College. Since they returned to the U.S.A., they have developed a ministry of teaching that the God of the Bible is the Creator, using nature and wildlife as examples. Their ministry is called "**Mission: Imperative!**"

His whole life, Mr. Mike has always been fascinated with wildlife and creation. He marveled at how God spoke into creation every species of animals. He has had a wide variety of interesting experiences growing up in South Africa, as well as a wide variety of unusual "pets" over the years. Mr. Mike worked for the South African National Parks Service in Kruger National Park in South Africa when he lived there. This earned him the nickname "Ranger Mike." The picture of the DVD Cover you see here is one of Mike's newest adventures as he films and creates exciting adventures in deserts, faraway places, and teaches about unusual animals.

Mr. Mike enjoys sharing about God's wonderful creation. He knows that many people do not believe what the Bible says in Genesis that *"In the beginning God created the heaven and the earth."* (Genesis 1:1). But Mr. Mike wants to share the truth about God the Creator with boys and girls like you.

# GOAL CHART POST OFFICE – WEEK #13 MISSIONARY PRAYER REQUESTS

Dear God, thank You for Mr. Mike and Mrs. Carrie and the many years they have served You.


Dear God, please help Mr. Mike and Mrs. Carrie as they teach the children about creation and Jesus the Saviour.


Dear God, thank You for Mr. Mike and Mrs. Carrie and their desire to help people understand creation as something You have done.



LOC REVIEW GAME Where Is My Igloo?







# LOC REVIEW GAME Where Is My Igloo?

# God can use you to help others

LIFE OF CHRIST #13

- I'm certain the boy was glad he chose to give his lunch to Jesus	- Not only did Jesus love the children, but He wants them to	LIFE OF CHRIST #13 Luke 18:15-17; 9:10-17; Mark 6:31-	<ul> <li>Do you think Jesus promised them the best seats? No!</li> </ul>
	come to him. And he snowed the disciples that He can use the	44; Jonn 5:1-13; mattnew 19:13; 14:13-21	- Another time, disciples asked
MI, PAS - GOD CAN USE YOU TO HELP OTHERS	children too	- Are boys and girls important to God?	Jesus, "Who is greatest in the kingdom?" It was like asking, "Who is most important to Cod?"
1 Timothy 4:12 – "Let no man despise thy youth, but be thou		- Is anyone too young to do	- Jesus called a child to him and
an example of the believers"	CHALLENGE	something special for Jesus?	said, (Read Matthew 18:3-4)
-	G – Go over MT	- Listen carefully to find out what	- When people were with Jesus,
2.	GOD CAN USE YOU TO HELP OTHERS	FLASHCARD 1-1	urey orten asked questions - Sometimes He answered from OT
Э.			
- You can be very happy that God	R – Review PAS verse 1 Timothy 4:12 – "Let no man desnise thy vouth but he thou	<ul> <li>One day, 2 disciples, James and John, had their mom ask Jesus a question. She asked if her sons</li> </ul>	answered in His own words (which became part of NT)
boy was happy too		could sit next to Jesus in His kingdom	- Every answer was perfect. Why?
- Do you think the boy had some	0 – Overview PAS examples	- It seems they wanted to be the	0
us all the people were filled	.+	most important	- Jesus always gave perfect
- Maybe the boy heard Jesus say	2.	- When other disciples heard, they	answers
to the disciples, "Gather up all		became angry	ddenly, they were interrupte
the lettovers."	'n	- Even the disciples were not	by giggling and laughing of children's voices
- Leftovers? Yes! There were 12	W – Will you do it?	perfect. They were sinners	
baskets of lettover bread and fish!	INVITATION	<mark>S, PAU</mark> Romans  3:23  – <i>"For all hav</i> e	- Disciples saw a group of children coming toward Jesus: skipping, running blaving Hanny children
- After this miracle, do you think	John 1:12 – <i>"But</i> as many as	<u> </u>	Perhaps they were happy to be
the disciples thought children were not important to lesus I	received Him, to them gave He nower to become the sons of	glory of Goa.	where Jesus was
don't think so	that belie	+	FLASHCARD 1-2
- Jesus showed them how		5	- Disciples saw children coming
tant to Him	л П	67	Jesus. "Surely, t
- Disciples may have been so	ı	5	
excited about the miracle that			- "He's busy, tired, doesn't have
they forgot about the boy	BOW HEADS RESPONSE	James and John were selfish. The others were angry and	time. We must send them away."
- But Jesus never forgot about him			<ul> <li>Children were not very important to the disciples of Jesus</li> </ul>

While others started to move away, parents with young	- That's why Jesus wasn't pleased when the disciples were telling	FLASHCARD 1-4	ā "î
children moved in closer to Jesus. They wanted to be near	children to go home	<ul> <li>Disciples were tired and came to Jesus</li> </ul>	his lunch. He was probably hungry. If he gave it to Jesus, he
	- Disciples stood back, watched as Jasus nicked up the children	- Disciples "This is a deserted	would have no lunch for himself
not happy,	d held		- Boy made up his mind. He would
uninking uney were protecung Jesus, they stepped in, "Stop!	remaps moms with papies came close so Jesus would	late. Send the people nome to eat."	snare nis iuncn. Jesus could nave it. He wanted to help!
You must not bother the			
Teacher. He is tired."	- Bible save lesus nut His hands	- Disciples must have been surprised at what lesus said	MT - GOD CAN USE YOU TO HELPOTHERS
The children and parents must		next. "You give them something	
have been disappointed. Sadly,	them	to eat." Jesus was concerned for	- The little boy wanted to help. He
	- Disciples may have remembered		
FLASHCARD 1-3	Jesus often did things for	- Disciple named Philip thought	FLASHCARD 1-6
	children: healed the nobleman's	how much money it would take to	
Quickly, Jesus stepped forward.	sick boy, brought dead girl back	feed huge crowd. "We can't do it.	- As Jesus took the lunch into His
He spoke to the disciples, "Let	to life	There's not enough money for all	hands, He thanked God for it.
the children come to Me. Do not		of them to have even a little."	Then Jesus turned to disciples
turn them away. Don't you know	- Maybe they thought of those		and told them, "Tell people to sit
the kingdom of God belongs to	things as they remembered a	- Andrew, "There is a young boy	down in groups of about 50."
	day a child did something special	here. He has a lunch of 5 loaves	
	to help Jesus	and 2 small fish."	
"Whoever does not receive the			hillside. Bible tells us there were
kingdom of God as one of these		- But even Andrew said, "What is	so wom
little children shall not enter the	planned to spend time alone with	this among so many?"	and children. That's a lot of
	Jesus		people!
	i	<ul> <li>Jesus, "Bring them to Me."</li> </ul>	
- In our Bibles it says it this way	- They sailed across the lake to		- What happened next was
10:14, memory	get away from the crowds that	<ul> <li>Perhaps Andrew wondered if the</li> </ul>	amazing. Jesus took the loaves
	followed Him	boy would be willing to let Jesus	of bread, broke them apart, and
-			put them in a pasket. As he did,
Jesus was letting the people in the crowd know that the reason	<ul> <li>When they got to the other side, the crowds were already there!</li> </ul>	wondering what Jesus could do with a small amount of food when	the bread multiplied in His hand!
to Earth was for all		the crowd was so large	- Then Jesus did the same with the
		)	fish. As he placed the fish in the
		- Andrew said something like this	basket, there was more and more
	<ul> <li>What did Jesus do? He began to</li> </ul>	to the boy, "Jesus would like to	
	teach them. He loved the people	have your lunch. Are you willing	- Little boy's eyes must have grown
Jesus Christ His (God's) Son cleanseth us from all sin "	Ľ	to give it to Him?	wide with excitement! Uisciples took the baskets of food to the
	)	FI ASHCARD 1-5	neonle in the crowd
- Jesus wanted everyone to know	- Jesus showed love for the crowd		
about Him, and to know Him as Seviour even little children	that day. He was teaching them		<ul> <li>How wonderful it was to be part of this spacial miracla</li> </ul>
	מוום עטוווץ ווווומטפט מוו עמץ		